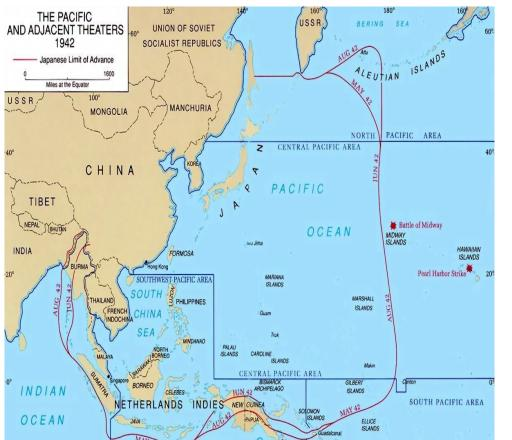
Class: World History Lesson #13: Date April 8

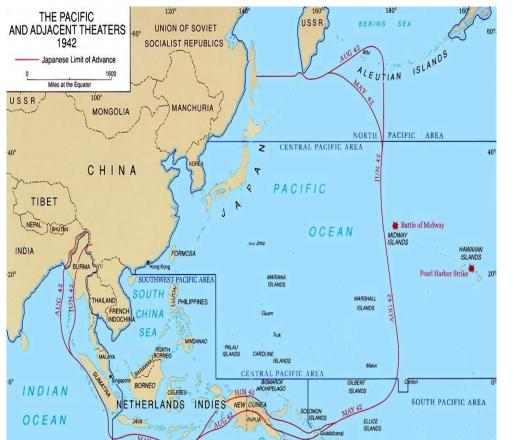
Learning Target: Explain how Pearl Harbor led to the United States' entrance into WWII

Warm Up



- 1. What do you notice about Pearl Harbors location in the Pacific?
- 2. Why do you think Japan planned to attack this base in Hawaii?

Warm Up



- 1. What do you notice about Pearl Harbors location in the Pacific? It is located in the middle of the Pacific Ocean.
- 2. Why do you think Japan planned to attack this base in Hawaii? Knock out US Navy-Gain a strategic location-Send a message to US.

Explain how Pearl Harbor led to the United States' entrance into WWII

Surprise Attack on Pearl Harbor

- Japan develops plan for attacks on European colonies, U.S. bases
- In 1941 Roosevelt cuts off oil shipments to Japan
- Admiral Isoroku Yamamato plans attack on U.S. fleet in Hawaii

Explain how Pearl Harbor led to the United States' entrance into WWII

Day of Infamy


- Japan attacks **Pearl Harbor**—U.S. naval base in Hawaii—on Dec. 7, 1941
- U.S. declares war on Japan
- Japan also attacks Hong Kong, Thailand, and other islands

Lesson Activity- December 7th 1941

Read the below link and watch the video :

https://www.history.com/news/pearl-harbor-facts-wwii-attack

https://www.youtube.com/watch?v=SnWXSIy412I



Lesson Activity

https://www.youtube.com/watch?time_continue=8&v=A2kSnl S4xX8&feature=emb_logo

After watching this video what was the reason they made this video? What was the purpose of the Video at the time it was made?

Practice - We talkin about Practice

Read this below then Reflect

When, Why, and How did the US enter WW2. Write down three reasons why the US entered World War II explain your answer.